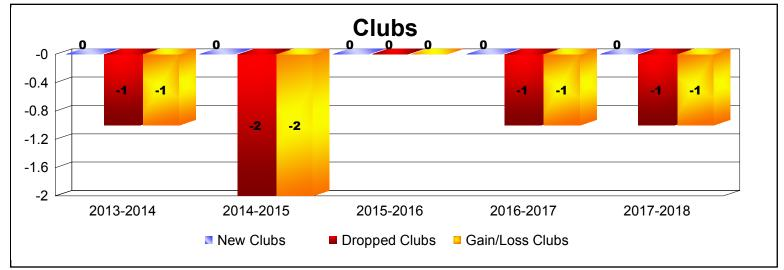
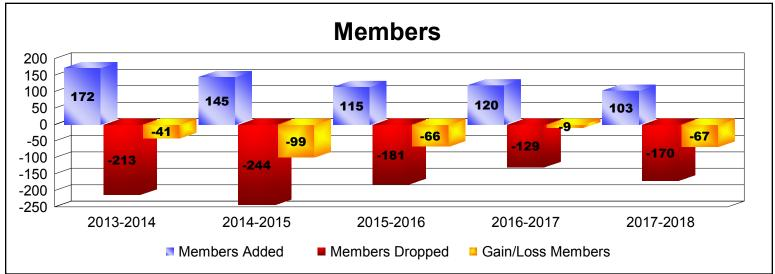
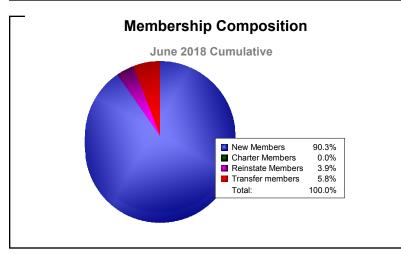
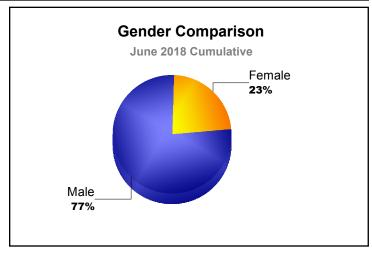
District 5 NE As of June 2018 Cumulative

Year	New Clubs	Dropped Clubs	Gain/ Loss Clubs	New Members	Charter Members	Reinstate Members	Transfer Members	Total Member Added	Total Members Dropped	Gain/ Loss Members
2013-2014	0	-1	-1	164	0	2	6	172	-213	-41
2014-2015	0	-2	-2	120	7	14	4	145	-244	-99
2015-2016	0	0	0	98	5	9	3	115	-181	-66
2016-2017	0	-1	-1	114	0	2	4	120	-129	-9
2017-2018	0	-1	-1	93	0	4	6	103	-170	-67
Average	0	-1	-1	118	2	6	5	131	-187	-56









MBR0065 Page 1 of 1 8/27/2018 9:21:00AM